

Tools List January 2020



















Colas LimitedLoushers Lane, Wilderspool, Warrington, Cheshire WA4 6RZ

12 01925 632616

@ product.sales@colas.co.uk



www.colas.co.uk





Jute Tarmac Sheet

PERFECT FOR COVERING TARMAC
AND KEEPING IT WARM.
ENVIROMENTLY FRIENDLY,
INCLUDES ROPES AND EYELETS.
ALL JUTE SHEETS ARE NOMINAL
CUT SIZES, NOT FINISHED SIZE.

Product Details

18 X 12


GREEN PROOF JUTE TARPAULIN,

WITH DOUBLE SEWN SEAMS

AND HEMMED EDGES.

EYELETTED AND ROPED AT

APPROX 1.8M CENTRES.












Quilted Tarmac Sheet

INSULATED SHEETS ADD AN
EXTRA LEVEL OF PROTECTION
FROM RAIN AND SNOW AND
KEEP YOUR MATERIAL HOT FOR
LONGER.

Product Details

9 X 12

ALL SHEETS INCLUDE EYELETS
AND ROPE FOR SECURING THE
SHEET TO YOUR VEHICLE.
AN ESSENTIAL FOR EVERY BLACK
TOP TEAM, THESE TARMAC /
ASHPHALT LORRY SHEETS WILL
PROTECT YOUR MATERIAL
FROM THE ELEMENTS.











24" Bassine Brush

BASSINE IS A HARD BRISTLE
BRUSH USED FOR SWEEPING
DUST AND HEAVY DEBRIS. IDEAL
FOR EXTERNAL AREAS, PATIOS,
STREETS, PAVEMENTS ETC.

Product Details

24" NATURAL BASSINE BROOM WITH HANDLE AND STAY.
DESIGNED FOR DRY USE.











> 24" Soft Coco Brush

THIS BRUSH IS IDEAL FOR
SWEEPING IN EXTERNAL AREAS
FOR MEDIUM / HEAVY DUTY
DUST AND DEBRIS.

Product Details

COMPLETE 24" MEDIUM SOFT
COCO BROOM COMPLETE
WITH HANDLE AND STAY.











13" Bass Broom Head

AN EXTERNAL USE SWEEPING
BROOM IDEAL FOR HEAVY DUTY
CLEANING IN BOTH BUILDING
AND GARDENING.

Product Details

BASSINE / CANE BROOM HEAD.
BROOM CLAMP AND HANDLE
NOT INCLUDED.











Product code: S 700013 - L 700016

Turks Head Brush

SUITABLE FOR THE APPLICATION OF VISCOUS MATERIAL.

TURKS HEAD TAR BRUSH IS

DESIGNED FOR PAINTING TAR

ALONG SEAMS AND JOINS FOR A

QUALITY WATERPROOF FINISH.

Product Details

MADE FROM HIGH QUALITY
MATERIALS WITH A TURNED
WOODEN HANDLE.











Slurry Brush Clamp

EASILY FITTED AND REVERSIBLE,
OUR FLAT TOP BROOM HOLDER
ATTACHES TO FLAT BROOMS
USING WING NUTS.
THE CLASP COMES WITH TWO
ELONGATED SLOTS TO ALLOW
FOR A RANGE OF BOLT SETTINGS
FROM 2.25" – 4 3/8".

Product Details

FOR USE ON FLAT SURFACES
SLURRY BROOM HEADS HANDLES (NOT SUPPLIED).
MADE FROM MILD GUAGE
STEEL AND ZINC PLATED FOR
RUST REDUCTION.













> 24" Slurry Brush

GENERAL PURPOSE 24" SLURRY BRUSH, HANDLE & BRACKET SOLD SEPARATELY.

Product Details

LIGHTWEIGHT HEAD WITH
GOOD SWEEPING FEATURES.
COCO BRISTLE FOR FINE FINISH
ON NEWLY LAID SLURRY.













Yard Brush Clamp

WILL FIT MOST ROUND SADDLE BACK BROOMS.

TO ENSURE EVEN WEAR AND LONGER LIFE OF THE BRUSH HEAD IS FULLY REVERSIBLE.

Product Details

MADE FROM MILD STEEL AND ZINC PLATED FOR EXTENDED RUST PROTECTION.













Contractor Poly Broom

HARD WEARING AND POPULAR
YARD BROOM FOR GENERAL
PURPOSE OUTDOOR SWEEPING
ON MOST SURFACES.

Product Details

AVAILABLE AS HEAD ONLY.

C/W METAL CLAMP HANDLE

OPTIONAL EXTRA.

13" WIDE ROUND TOP HEAD

RED PVC FILLED 5" TRIM SIZE.











Brush Shaft

STANDARD 4FT 6" WOODEN BRUSH SHAFT.

AVAILABLE TO BUY IN SINGLES OR MULTIPLES.

Product Details

STRONG WOODEN SHAFT 1 1/8" IN DIAMETER (29MM).









Product code: 30mm 700117 - 40mm 700118

Overbanding Shoes

BITUMEN PITCHING SHOE FOR HOT AND COLD BITUMINOUS TAR PRODUCTS.

Product Details

BOTH 30/40MM AVAILABLE.

ALL METAL PLATE BITUMEN

PITCHING SHOE, IDEAL FOR

APPLYING BOTH COLD AND HOT

POUR BITUMINOUS PRODUCTS.











Grab & Grip Glove

POLYCOTTON LINER CRINKLE LATEX COATED CONSTRUCTION GLOVE.


Product Details

MULTI-USE BUDGET GLOVE.

LATEX COATED PALM.

KNITTED AREA ON BACK TO AID

AIR PASSAGE AND COMFORT.











PU Knitted Wrist Glove

A MEDIUM WEIGHT 100%

NYLON MACHINE KNITTED

SEAMLESS GLOVE.

EXCELLENT DEXTERITY AND GRIP

WITH IMPROVED MECHANICAL

PROTECTION.

Product Details

A TOUGH POLYURETHANE
COATING ON THE FRONT FACE,
IDEAL FOR LIGHT WORK AND
PRODUCT PROTECTION.












Predator Rigger Work Glove

PREDATOR LEATHER RIGGER
GLOVE WITH DOUBLE PALM AND
THUMB WITH REFLECTIVE STRIP
ON THE REVERSE.

Product Details

FOR GENERAL USE INCLUDING AGRICULTURE, FORESTING, WAREHOUSING, METAL WORK AND CONSTRUCTION.











8 Meter 4 Ton Ratchet Strap

4 TON CARGO LASH MADE FROM HEAVY DUTY NYLON WEBBING.

Product Details

QUICK RELEASE HIGH TENSION HANDLE.

DOUBLE "J" HOOK ENDS.

8M LONG.

50MM WIDE.

PLEASE NOTE COLOR MAY VARY.









Product code: S 700116 - L 700017


Notched Squeegee

24" WOODEN BACK, FLAT BLADE NOTCHED SQUEEGEE.

Product Details

A LIGHTWEIGHT SERRATED
SQUEEGEE COMPLETE WITH
WOODEN STAY AND HANDLE.
DURABLE AND EASY TO USE FOR
RESIN BONDED SURFACE AREAS.
BOTH LARGE AND SMALL TEETH
FOR EVEN DISTRIBUTION AT THE
CORRECT THICKNESS.











Rubber Squeegee

24" WOODEN BACK, FLAT BLADE RUBBER FLOOR SQUEEGEE.

Product Details

NATURAL RUBBER BLADE.
LIGHTWEIGHT, EASY TO USE
AND DURABLE.











Aluminium Spazzle

24" CAST ALUMINIUM SPAZZLE, LIGHTWEIGHT YET VERY STRONG IN DESIGN. USED FOR LEVELLING AND MOVING LOOSE MATERIAL AND TARMAC.

Product Details

24"x 4" SOLID ALLOY BLADE.











Standard Wooden Spazzle

STANDARD WOODEN SPAZZLE
FOR LEVELING AND MOVING
TARMAC AND LOOSE MATERIALS.
THESE SPAZZLES ARE LIGHT,
DURABLE AND COMFORTABLE
TO USE ON MOST SURFACES.

Product Details

24" STANDARD WOODEN
SPAZZLE COMPLETE WITH
HANDLE AND STAY.











Heavy Duty Wooden Spazzle

USED FOR LEVELLING AND
MANOEUVERING TARMAC AND A
VARIETY OF LOOSE MATERIAL.
THE STEEL FRAME ENSURES A
LIGHTWEIGHT YET STRONG
TOOL.

Product Details

PRODUCT SIZE:

24" X 4"

PRODUCT HANDLE:

60" HARDWOOD HANDLE











10LB All Steel Square Rammer

USED FOR CONSOLIDATING
EARTH, HARDCORE AND TARMAC.
CAN BE USED CLOSE TO WALLS
AND CORNERS WHERE THE USE
OF A MECHANICAL ROLLER
WOULD LEAVE A RIDGE.

Product Details

PRODUCT SIZE:

5. 1/2" X 5. 1/2"

PRODUCT HANDLE:

48" TUBULAR STEEL











Solid Socket Taper Mouth Ash T

PREFERED BY SOME USERS AS
AN ALTERNATIVE TO THE
SQUARE MOUTH. USED FOR
SHOVELLING OUT OR CONCRETE
MIXING, WORKING TARMAC AND
CEMENT, BACKFILLING TRENCHES
AND MANOUVERING BALLAST.

Product Details

PRODUCT SIZE:

10" TO 8. 1/2" 12. 1/2"

PRODUCT HANDLE:

28" ASH T













Solid Socket Square Mouth Ash T

USED FOR SHOVELLING OUT OR CONCRETE MIXING, WORKING TARMAC AND CEMENT, MANOUVERING BALLAST AND BACKFILLING TRENCHES.

Product Details

PRODUCT SIZE:

10" X 12.1"

PRODUCT HANDLE:

28" ASH T













Solid Socket Tapered MYD

PREFFERED BY SOME USERS AS ALTERNATIVE TO THE AN SQUARE MOUTH. USED FOR SHOVELING OUT OR CONCRETE MIXING, WORKING TARMAC AND CEMENT, BACKFILLING AND MANOEUVERING BALLAST.

Product Details

PRODUCT SIZE:

10" X 9"

PRODUCT HANDLE:

28" / 711 mm Ash MYD













Solid Socket Square MYD

USED FOR SHOVELLING OUT OR CONCRETE MIXING, WORKING TARMAC AND CEMENT.

BACKFILLING TRENCHES AND MANOUVERING BALLAST.

Product Details

PRODUCT SIZE:

10" X 12.5"

PRODUCT HANDLE:

28" / 711 mm Ash MYD













16 Round Teeth Tarmac Rake

HEAVY DUTY DESIGN FOR DAILY USE BY PROFESSIONALS IN TOUGH WORKING AREAS. TRADITIONALLY USED FOR TARMAC AS WELL AS OTHER **BUILDING MATERIAL.**

Product Details

PRODUCT SIZE:

16" X 4"

PRODUCT HANDLE:

48" HARDWOOD PLAIN













16 Square Teeth Asphalt Rake

HEAVY DUTY DESIGN FOR DAILY
USE BY PROFESSIONALS IN
TOUGH WORKING AREAS.
TRADITIONALLY USED FOR
ASPHALT AS WELL AS OTHER
BUILDING MATERIAL.

Product Details

PRODUCT SIZE:

16" X 4"

PRODUCT HANDLE:

48" HARDWOOD PLAIN













Aluminium Scoop Ash T

ALUMINIUM SCOOP. HAVING ROUNDER RATHER THAN SQUARE SHOULDERS AND IS SPECIFICALLY DESIGNED FOR SHOVELING GRAIN. EASY TO STERILE AFTER USE.

Product Details

PRODUCT SIZE:

12.5" X 15.5"

PRODUCT HANDLE:

28" ASH T











HD 3 Gallon V Lipped Bucket

HEAVY DUTY 3 GALLON ALL STEEL CONSTRUCTION V LIPPED BUCKET & LID.

IDEAL FOR USE WITH BOILER RINGS.

Product Details

- LOCKABLE LID
- V LIP FOR EASE OF POURING
- STEEL CONSTRUCTION











V Lipped Tar Bucket

WITH A LARGE V LIPPED SPOUT,
THIS TAR BUCKET IS IDEAL FOR
POURING HOT TAR.

Product Details

14 LT GALVANISED METAL

V LIPPED BUCKET, INCLUDING A

HOOPED BOTTOM AND DUAL

HANDLES FOR SAFER POURING.











3 Gallon Galvanised Tar Can

3 GALLON GALVANISED TAR CAN
COMPLETE WITH SPOUT, IDEAL
FOR POURING HOT TAR WITH
PRECISION.

Product Details

3 GALLON CAPACITY.
HOOPED BOTTOM.
GALVANISED FINISH.









Product code: 2G 700025 - 3G 700243

2/3 Gallon Galvanised W-Can

GALVANISED TO PREVENT RUST,
PERFECT FOR USE ON SITE ALL
YEAR ROUND.

THESE CANS ARE IDEAL FOR
POURING THIN TAR PRODUCTS.
THE METAL ROSE IS AN EXTRA
AND CHARGED FOR SEPARATELY.

Product Details

2 & 3 GALLON GALVANISED

METAL WATERING CAN WITH

HOOPED BOTTOM.











Bullfinch Standard Gas Furnace

BULLFINCH GAS FURNACE.
THE FURNACE GENERALLY
HEATS COMPOUNDS TO
ABOUT 600°C.


Product Details

LIGHT CONSTRUCTION FOR
GENERAL USE.
BULK HEATING FURNACE FOR

MELTING BITUMEN, LEAD AND
OTHER MATERIALS ETC.

MAX HEAT INPUT - 12.6 kW

- o.9 KG/HOUR
- OPERATING PRESSURE 1 BAR














Coil Handle Single Medium Lance

BULLFINCH STANDARD GAS

BLOW TORCH KIT.
WITH AN IMMENSELY STRONG
STEEL SPRING HANDLE TO STAND
UP TO THE TOUGH CONDITIONS OF
CONTRACTORS USE.

Product Details

TORCH ASSEMBLED WITH HOSE,
REGULATOR AND BURNER FOR
IMMEDIATE USE; INCLUDES:
HANDLE, BURNER, VARIABLE
REGULATOR, HIGH PRESSURE
HOSE AND 2 O CLIPS.







£123.00 + VAT







Coil Handle Single Long Lance

BULLFINCH LONG GAS BLOW TORCH KIT.

WITH AN IMMENSELY STRONG

STEEL SPRING HANDLE TO STAND

UP TO THE TOUGH CONDITIONS OF

CONTRACTORS USE.

Product Details

TORCH ASSEMBLED WITH HOSE,
REGULATOR AND BURNER FOR
IMMEDIATE USE; INCLUDES:
HANDLE, BURNER, VARIABLE
REGULATOR, HIGH PRESSURE
HOSE AND 2 O CLIPS.











Full Arm Twin Lance

BULLFINCH TWIN GAS BLOW TORCH KIT.

WITH AN IMMENSELY STRONG

STEEL SPRING HANDLE TO STAND

UP TO THE TOUGH CONDITIONS OF

CONTRACTORS USE.

Product Details

TORCH ASSEMBLED WITH HOSE,
REGULATOR AND BURNER FOR
IMMEDIATE USE; INCLUDES:
HANDLE, BURNER, VARIABLE
REGULATOR, HIGH PRESSURE
HOSE AND 2 O CLIPS.














Spark Lighter

SPARK LIGHTER/STRIKER, IDEAL FOR USE WITH GAS BURNERS & LANCES. EASY TO USE WITH AN ERGONOMIC DESIGN THAT WILL IGNITE IN WINDY CONDITIONS. KEEPS YOUR FINGERS & HAND OUT OF THE WAY OF THE FLAME PATH.

Product Details

THE SURFACE IS PLATED WITH NICKLE PROVIDEING AN ANTI-RUST DURABLE FINISH.












> Drum Tap

STEEL DRUM TAP WITH SHUT
OFF VALVE. THIS TAP WILL
EMPTY A 200 LITRE DRUM IN
APPROXIMATLEY 3 MINUTES.

Product Details

CAST IRON OUTLET SPOUT. 2" (50MM) OPENING.











Drum Key (Wrench)

UNIVERSAL WRENCH, THE
SMALL END ACTS AS A WRENCH
FOR 3/4 INCH ROUND-HEAD
PLUGS AND THE WIDE END
WORKS WITH 2 INCH ROUND
HEAD PLUGS.

Product Details

ZINC PLATED.

STEEL CONSTRUCTION.









Product code: Pick 700008 - Shaft 700009

Navvy Pick Chisel & Point

HARDENED AND TEMPERED 7LB
CHISEL AND POINT PICK HEAD.
SUPPLIED AS HEAD ONLY.
ECONOMY NAVVY PICK HANDLE
IDEAL COST EFFECTIVE EVERY
DAY REPLACEMENT.

Product Details

3"x 2" EYE PICK HEAD. 36" HARDWOOD HANDLE.











Reliance 85 Lt Contractor Barrow

85 LITRE CONTRACTOR BARROW.
WITH AN EMPHASIS ON SAFETY,
DURABILITY, QUALITY AND
COMFORT THE 85LT CONTRACTORS
BARROW PROVIDES EXCELLENT
BALANCE, FOR PERFECT WEIGHT
DISPERSAL.

Product Details

PNEUMATIC TYRE.

EPOXY COATED STEEL FRAME

AND TRAY SUPPORTS.











Reliance 90 Lt HD Blue Barrow

90 LITRE BARROW COUPLED
WITH A HEAVY DUTY TRAY FOR
THE HEAVIEST OF JOBS.

Product Details

PNEUMATIC TYRE.

BLUE EPOXY COATED STEEL

TRAY.











Green Super Barrow

85 LITRE CONTRACTOR BARROW
WITH AN EMPHASIS ON SAFETY,
DURABILITY, QUALITY AND
COMFORT. THE SUPER BARROW
PROVIDES EXCELLENT BALANCE,
FOR PERFECT WEIGHT DISTRIBUTION.

Product Details

PNEUMATIC TYRE.

GREEN EPOXY COATED STEEL

TRAY AND FRAME.

WEIGHT EMPTY 14 KG.

CARRYING CAPACITY 200 KG.











1.5lt Marolex Hand Sprayer

3D FLEX IS A CONSTRUCTION THAT GIVES MORE FREEDOM OF USE. SPRAYERS WITH 3D FLEX CAN WORK IN ANY POSITION, EVEN WITH THE TANK FACING UP. THANKS TO THIS SOLUTION, YOU WILL REACH EVEN THE MOST INACCESSIBLE NOOKS & CRANNIES WITH EASE.

Product Details

THE SPRAYER IS USED TO APPLY LIQUID SOLUTION OF ACTIVE AGENTS & DETERGENTS.

TOTAL CAPACITY - 2.10L

WORKING CAPACITY- 1.50L

PRESSURE 0,4 MPA

NET WEIGHT 0,51KG

HEIGHT 276MM











Heavy Duty Paddle Mixer

HILKA HEAVY DUTY CHROME FINISHED PADDLE MIXER.

USE WITH AN ELECTRIC DRILL TO MIX PAINT, TEXTURED COATINGS & SLURRIES.

Product Details

CHROME FINISHED.

REQUIRES 10MM OR LARGER CHUCK WITH MAX 600RPM.

735MM LONG.

120MM DIAMETER.









Product code: 700021 - Key 700251

Hydrant Standpipe

CONTRACTORS STANDPIPE WITH A GALVANISED TUBE & BRASS BIBTAP.



15mm T HANDLE KEY

Product Details

STANPIPE SIZE:

3/4"HOSE UNION, CHECK VALVE.

KEY SIZE:

1.0M STANDARD KEY.

